J. Phys. B: At. Mol. Opt. Phys. 52 (2019) 015602 (17pp)

https://doi.org/10.1088/1361-6455/aaef42

Floquet Hamiltonian approach for dynamics in short and intense laser pulses

Lukas Medišauskas[®], Ulf Saalmann and Jan-Michael Rost[®]

Max Planck Institute for the Physics of Complex Systems, Nöthnitzer Straße 38, D-01187 Dresden, Germany

E-mail: medisauskas@pks.mpg.de

Received 22 April 2018, revised 19 October 2018 Accepted for publication 7 November 2018 Published 5 December 2018



Abstract

We present a time-dependent Floquet method for short pulses and arbitrary laser frequencies that uses the cycle-averaged Kramers–Henneberger basis. By means of a particular plane-wave expansion we arrive at a time-dependent Schrödinger equation governed by a Floquet Hamiltonian, which consists of convolutions of momentum and Fourier components. A dedicated numerical treatment of these convolutions, based on Toeplitz matrices and fast Fourier transformations, allows for an efficient time-propagation of large Floquet expansions. Three illustrative cases of ionization with different photon energies are analyzed, where the envelope of a short and intense pulse is crucial to the underlying dynamics.

Keywords: Kramers-Henneberger, Floquet Hamiltonian, high frequency, envelope Hamiltonian, short pulse, Toeplitz

(Some figures may appear in colour only in the online journal)

1. Introduction

Non-perturbative laser-matter interaction provides a rich yet challenging area for theoretical studies. While numerical methods have to deal with large energy bandwidths required to fully account for the dynamics, analytical methods are faced with the challenge of finding an appropriate description of non-perturbative light–matter interaction.

A successful analytical approach to non-perturbative laser-matter interaction is the Kramers–Henneberger (KH) approximation [1, 2]. It describes the dynamics in the KH reference frame co-moving with the laser-driven electron(s). Traditionally, the time-dependence of the problem is eliminated by using a Hamiltonian, averaged over one optical cycle. The corresponding potential and eigenenergies are often referred to as the KH approach or the KH 'atom.' For sufficiently large field strengths and high frequencies, the cycle-averaged Hamiltonian (\mathcal{H}) largely determines the properties of the coupled light-matter system, while all

higher-order corrections remain small and can be treated perturbatively.

Since its introduction, the KH approach was thoroughly examined and the properties of \mathcal{H} are very well known [3, 4]. It was applied to a large variety of problems in atomic, molecular [5] and solid state physics [6, 7] and in particular, was indispensable in the study of ionization suppression phenomena for atoms in strong and high-frequency fields. Nevertheless, most of the theoretical predictions were not tested experimentally (see [8–10] for application for Rydberg state ionization) because high-intensity and high-frequency lasers were not available at that time. Evidence of the existence of 'KH atoms' were found recently in experiments using low-frequency laser fields [11, 12].

The situation has, however, changed due to the free-electron lasers (FEL) [13] that are already able to provide pulses of sufficiently high-frequency and intensity to enable the observation of non-perturbative phenomena. The first experimental studies of Raman processes in the VUV and XUV frequency range, which require coherent multiple photon absorption/ emission, have been carried out [14]. It can be expected that FELs will soon reveal high-frequency non-perturbative phenomena which were proposed theoretically, such as adiabatic

Original content from this work may be used under the terms of the Creative Commons Attribution 3.0 licence. Any further distribution of this work must maintain attribution to the author(s) and the title of the work, journal citation and DOI.

stabilization [3], dynamic interferences [15–19], Rabi oscillations between core-hole states [20], to name a few.

The KH approach is ideally suited to describe strong-field high-frequency physics to be realized in FEL facilities apart from one crucial aspect: studies so far were mostly limited to continuous-wave laser radiation. Indeed, for a continuous-wave field, a perturbative expansion into Floquet states can be readily developed. On the other hand, for short (FEL) pulses Floquet theory cannot be straightforwardly applied. Clearly, the timedependent aspect is crucial since the short pulses created by FEL sources can lead to additional dynamics driven by the pulse envelope as was recently predicted [21, 22], or be necessary to account for phenomena like impulsive Raman scattering [23]. Hence, in order to apply the KH approach to the dynamics involving intense and short pulses, a formulation different from the ones so far known appears to be necessary.

Here we propose a numerical approach for short-pulse non-perturbative laser-matter interaction that is based on a time-dependent Floquet formalism in the KH reference frame. It uses $\mathcal{H}(t)$ which depends on the instantaneous intensity of the laser pulse and relies on time-propagation using the full Floquet Hamiltonian, which is performed with an efficient fast-Fourier-transformation (FFT) based algorithm. Combining these two approaches allows us to obtain both a qualitative and quantitative understanding of the light–matter interaction *during* the laser pulse, despite treating short laser pulses produced by FEL facilities non-perturbatively.

In section 2 we will present the time-dependent Floquet Hamiltonian approach, followed in section 3 by the introduction of the novel algorithm to solve the Floquet problem in momentum space. The approach is illustrated in section 4, where the role of the envelope of a short and intense laser pulse is investigated for the ionization in 1D potential. By varying the laser frequency, while keeping $\mathcal{H}(t)$ invariant, three parameter ranges are explored: high, intermediate, and low-frequency regimes. We show in section 4.2 that $\mathcal{H}(t)$ provides an excellent approximation of the laser-driven dynamics for frequencies higher than the binding energy of the potential. For intermediate frequencies close to the ionization threshold, discussed in section 4.3, the pulse envelope plays a crucial role in determining the channels involved in the ionization. Finally, the low-frequency regime is discussed in section 4.4; in this case, the photon energy is much smaller than the binding energy of the field-free potential and several hundred Floquet channels are required to fully account for the dynamics. We show that the population is rapidly distributed over many excited states of $\mathcal{H}(t)$ during the rising part of the laser pulse, which has to be considered if one wants to use the KH approach for low-frequency fields.

2. Time-dependent Kramers–Henneberger–Floquet approach in momentum representation

The time-dependent Floquet Hamiltonian approach we will formulate in the following is a generalization of the Envelope Hamiltonian introduced in [21] geared towards efficient numerical implementation. The formalism allows one to explore the transformation of the wave function from the field-free to the 'field-dressed' picture while still fully accounting for the effects of a finiteness of a (short) laser pulse.

2.1. Kramers-Henneberger transformation

The time-dependent Schrödinger equation (TDSE) within the single active electron approximation in the KH reference frame acquires the form [1, 2, 24] (in the following, atomic units will be used, unless stated otherwise)

$$i\frac{\partial}{\partial t}\Psi_{\rm KH}(\mathbf{r},t) = \left[-\frac{\boldsymbol{\nabla}^2}{2} + V(\mathbf{r}+\boldsymbol{\alpha}(t))\right]\Psi_{\rm KH}(\mathbf{r},t),\quad(1)$$

where the coupling with the laser field is reduced to the timedependent shift $\alpha(t)$ of the binding potential $V(\mathbf{r} + \alpha(t))$. For simplicity we assume this shift to be of the form

$$\boldsymbol{\alpha}(t) = -c^{-1} \int^{t} \mathbf{A}(\tau) \, \mathrm{d}\tau = \boldsymbol{\alpha}_{0}(t) \cos(\omega t + \phi) \qquad (2)$$

corresponding to the classical trajectory of a charged particle in a laser field with vector potential $\mathbf{A}(t)$.

The KH transformation describes the laser-atom interaction in a frame of reference, where the electron can be considered to be 'stationary,' while the binding potential of the 'atom' is time-dependent. In other words, the electron 'sees the nucleus oscillating back and forth'. The oscillating potential $V(\mathbf{r} + \boldsymbol{\alpha}(t))$, assuming a fixed $\boldsymbol{\alpha}_0$, can be integrated over a single cycle T_{ω} of the oscillation $\boldsymbol{\alpha}(t)$ to obtain the averaged potential

$$V_0(\mathbf{r},\,\boldsymbol{\alpha}_0) = \frac{1}{T_\omega} \int_0^{T_\omega} \mathrm{d}t \; V(\mathbf{r}+\boldsymbol{\alpha}(t)), \tag{3a}$$

which is also called the 'KH potential' and the corresponding cycle-averaged Hamiltonian

$$\mathcal{H} = -\frac{\boldsymbol{\nabla}^2}{2} + V_0(\mathbf{r}, \, \boldsymbol{\alpha}_0), \qquad (3b)$$

which has been used to describe the properties of atoms in strong and high-frequency laser fields [5, 25]. The average potential strongly depends on the electron excursion length α_0 , as illustrated in figure 1, and, for sufficiently large α_0 , transforms from a single-well to a double-well shape. The cycle-averaged potential still depending on the time-variation $\alpha_0(t)$ of the laser pulse envelope, will be central in our exact time-dependent Floquet Hamiltonian formulation of the TDSE.

2.2. Time-dependent Floquet Hamiltonian approach for short laser pulses

The time-independent KH potential and its properties are analyzed in great detail in the literature using a variety of methods [24–33]. In practice, however, one needs to deal with finite and often short pulses and considering a static KH potential is not sufficient. Here, we consider a cycle-averaged potential that adjusts to the laser pulse envelope, while still providing an exact description of the dynamics. At first glance it looks cumbersome to perform for each instance of time a full cycle average. However, when switching to momentum space one arrives at a compact and distinct form of the TDSE

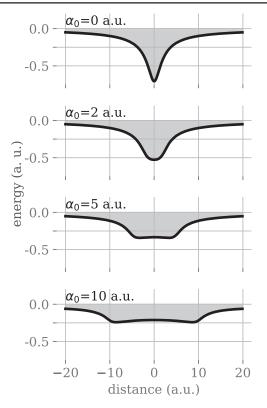


Figure 1. Cycle-averaged soft-core atomic potential (see equations (3*a*) and (14)) for different excursion lengths α_0 . The shaded area indicates the binding part of the potential.

(see equation (8) below), as we will show briefly here and in detail in appendix A.

The potential in the KH reference frame can be written in a plane-wave expansion

$$V(\mathbf{r} + \boldsymbol{\alpha}(t)) =$$

$$= \int d^{3}r' \int dt' V(\mathbf{r}' + \boldsymbol{\alpha}(t')) \delta(\mathbf{r}' - \mathbf{r}) \delta(t' - t)$$

$$= \frac{1}{(2\pi)^{3}} \frac{1}{T_{\omega}} \sum_{m} \int d^{3}K e^{-im\omega t} e^{+i\mathbf{k}\cdot\mathbf{r}} \qquad (4)$$

$$\times \left[\int d^{3}r' \int_{0}^{T_{\omega}} dt' V(\mathbf{r}' + \boldsymbol{\alpha}(t')) e^{+im\omega t'} e^{-i\mathbf{k}\cdot\mathbf{r}'} \right]$$

with integer *m*, anticipating that the potential oscillates with frequency ω . In order to efficiently treat short pulses we will extract the envelope of the laser pulse. This is done by splitting the electron displacement $\alpha(t)$ into the non-periodic envelope $\alpha_0(t)$ and the periodic oscillation $\cos(\omega t' + \phi)$. Thereby, the KH potential becomes a 'two-time potential'

$$\overline{V}(\mathbf{r}, t, t') = V(\mathbf{r} + \alpha_0(t)\cos(\omega t' + \phi)), \qquad (5)$$

which can be used straightaway in expansion (4) to give

$$V(\mathbf{r} + \boldsymbol{\alpha}(t)) = \sum_{m} \int d^{3}k \ \widetilde{V}_{m}(\mathbf{k}, t) e^{-im\omega t} e^{+i\mathbf{k}\cdot\mathbf{r}}.$$
 (6)

The components $\tilde{V}_m(\mathbf{k}, t)$ depend on time through the pulse envelope and, by means of a translation in space and the Jacobi–Anger expansion, can be rewritten as products (see appendix A and [29] for the derivation)

$$\widetilde{V}_{m}(\mathbf{k},t) = \widetilde{V}(\mathbf{k}) \, \mathbf{i}^{|m|} J_{|m|}(\mathbf{k} \cdot \boldsymbol{\alpha}_{0}(t)) \mathbf{e}^{-\mathbf{i}m\phi}, \tag{7}$$

where $\widetilde{V}(\mathbf{k})$ is the field-free potential and with J_m denoting the ordinary Bessel functions of the 1st kind.

Having rewritten the potential as a sum of products we use a similar expansion for the wave function. This allows one to derive an equation for the **k**th plane-wave and *m*th Fourier component $\tilde{\psi}_m(\mathbf{k}, t)$ of the wave function (see appendix A for details)

$$i\frac{\partial}{\partial t}\widetilde{\psi}_{m}(\mathbf{k}, t) = \left[\frac{\mathbf{k}^{2}}{2} - m\omega\right]\widetilde{\psi}_{m}(\mathbf{k}, t)$$

+ $\sum_{m'}\int d^{3}k' \ \widetilde{V}(\mathbf{k} - \mathbf{k}') \ \widetilde{\psi}_{m'}(\mathbf{k}', t) \ i^{|m-m'|} \ J_{|m-m'|} \qquad (8)$
× $((\mathbf{k} - \mathbf{k}') \cdot \boldsymbol{\alpha}_{0}(t)) \ e^{-i(m-m')\phi}.$

Equation (8) is the main equation used in this work and provides an *exact* description of the laser driven dynamics in the KH reference frame.

The accuracy of its numerical implementation is limited only by the basis and propagation routines, see section 3.1 for more extended discussion. The momentum representation, although not frequently used for solving TDSEs, has some advantages over position space approaches, see e.g. [34]. Here it is used because it reduces (i) time-averaging of the KH potential to multiplication by appropriate factors as in equation (7) and (ii) the TDSE to a convenient form that allows one to use efficient numerical propagation methods, as described in section 3.

There are other approaches that adopt two times [35-39]. Here the two times are used to straightforwardly derive expansion (6), which turn out to be very convenient for short pulses. In contrast to the other approaches, we do not use a Floquet ansatz for the wavefunction or solve the TDSE for two time variables. Instead, we use the Floquet Hamiltonian defined by (8) and solve the TDSE for a general wavefunction. Nevertheless, the Floquet modes associated with the instantaneous field intensity can be obtained by calculating eigenstates of the Hamiltonian. This Floquet Hamiltonian method is similar to the one used for vibrational dynamics of the H₂⁺ molecule [40]. Our approach, however, utilizes the cycle-averaged potential, which is particularly suited in connection with intense laser fields and is accurate even for very short pulses.

2.3. Physical interpretation of the wave function in the Fourier basis

The physical significance of the index *m* becomes apparent, if we consider an isolated Fourier subspace *m*, i.e. ignore the coupling between the wave function coefficients $\tilde{\psi}_m(\mathbf{k}, t)$ with different *m*. In such a case, the only remaining potential coupling terms in (8)

$$\int d^{3}k \ \tilde{V}(\mathbf{k}) J_{0}(\mathbf{k} \cdot \boldsymbol{\alpha}_{0}(t)) e^{i\mathbf{k}\cdot\mathbf{r}}$$

$$= \frac{1}{T_{\omega}} \int_{0}^{T_{\omega}} dt' V(\mathbf{r} + \boldsymbol{\alpha}_{0}(t)\cos(\omega t' + \phi))$$
⁽⁹⁾

describe the cycle-averaged potential. Therefore, considering a single Fourier subspace in isolation is similar to the original KH approach [1], where only the cycle-averaged potential is considered. The eigenstates of this potential within the Floquet theory correspond to the Floquet states in the infinitefrequency limit [41].

The components $\widetilde{V}_m(\mathbf{k}, t)$ with |m| > 0 couple different Fourier subspaces and lead to transitions between the states of the cycle-averaged Hamiltonian $\mathcal{H}(t)$. The index *m* can be interpreted as the number of absorbed/emitted photons [42]. For example, population initially created in the m = 0 subspace and ending up in the m = n subspace after the pulse represents *n*-photon absorption. We will refer to the *n*th Fourier subspace also as Floquet channel. Our numerical implementation will allow to include enough Floquet channels to achieve numerical convergence so that fields of arbitrary frequency can be considered.

3. Numerical implementation

To numerically solve the TDSE in (8) we first rewrite it for a discrete momentum \mathbf{k} grid, yielding

$$i\frac{\partial}{\partial t}\widetilde{\psi}_{\mathbf{k}m}(t) = \left[\frac{\mathbf{k}^2}{2} - m\omega\right]\widetilde{\psi}_{\mathbf{k}m}(t) + \sum_{\mathbf{k}'m'}\widetilde{V}_{\mathbf{k}-\mathbf{k}'}\widetilde{\psi}_{\mathbf{k}'m'}(t)\,\mathbf{i}^{|m-m'|}$$
(10)
$$\times J_{|m-m'|}((\mathbf{k}-\mathbf{k}')\cdot\boldsymbol{\alpha}_0(t))\,\mathbf{e}^{-\mathbf{i}(m-m')\phi},$$

where for *D* dimensions the field-free potential and the wave function are renormalized according to $\tilde{V}_{\mathbf{k}} = \tilde{V}(\mathbf{k}) (\Delta k)^{D}$ and $\tilde{\psi}_{\mathbf{k}m}(t) = \tilde{\psi}_{m}(\mathbf{k}, t) (\Delta k)^{D/2}$ implying a box discretization with a box of size $L^{D} = (2\pi/\Delta k)^{D}$. The right-hand side of (10) can be split into two parts. The first part, which using matrix notation is defined by

$$[\mathbf{T} \cdot \boldsymbol{\psi}]_{\mathbf{k}m} \equiv \left[\frac{\mathbf{k}^2}{2} - m\omega\right] \widetilde{\psi}_{\mathbf{k}m}(t), \qquad (11)$$

is diagonal and can be easily computed numerically. The computation of the sum

$$[\mathbf{V} \cdot \boldsymbol{\psi}]_{\mathbf{k}m} \equiv \sum_{\mathbf{k}'m'} \tilde{V}_{\mathbf{k}-\mathbf{k}'} \widetilde{\psi}_{\mathbf{k}'m'}(t) \times \mathbf{i}^{|m-m'|}$$

$$\times J_{|m-m'|}((\mathbf{k}-\mathbf{k}') \cdot \boldsymbol{\alpha}_0(t)) \times e^{-\mathbf{i}(m-m')\phi}$$
(12)

requires the main numerical effort as it is associated with the non-diagonal elements of **V**. In the field-free case ($\alpha_0 = 0$), the part (12) describes a convolution between momentum components **k** of the wave function and the potential. If the laser field is present ($\alpha_0 \neq 0$), additional terms proportional to $J_{|m-m'|}((\mathbf{k} - \mathbf{k}') \cdot \alpha_0(t))$ enter the sum (12). They couple different Floquet channels *m* and also modify the coupling between momentum components **k**. Nevertheless, the convolution form of the matrix **V** in (12) is preserved, since the couplings depend only on the differences $\mathbf{k} - \mathbf{k}'$ and m - m'. Note, that **V** and ψ depend on time, which will be kept implicit for the brevity of notation.

The convolution form of the matrix V allows one to apply the convolution theorem and to replace the convolution between potential and wave function, described by (12), by their product in the Fourier domain. This greatly increases the speed of computation, in particular if a FFT algorithm is used to convert to and from the Fourier domain.

The convolution theorem strictly holds only for infinite or periodic vectors, which implies an expansion in \mathbf{k} and m to infinite order. In practical numerical calculations, the necessity to use a finite size basis will normally violate the conditions for validity of the convolution theorem, consequently causing numerical errors. Therefore, we use an alternative approach that is based on the theory of Toeplitz matrices [43]. It takes advantage of the convolution form of the matrix \mathbf{V} and allows one to use the FFT algorithm to accelerate the calculations. However, unlike the direct application of convolution theorem, the method based on the Toeplitz matrix theory is exact for vectors of finite size. This approach is particularly useful to study Floquet systems, as it allows one to truncate the basis to only a few Floquet channels.

1. Description of the algorithm

For a single Floquet channel, e.g. m = m', the elements along the diagonal of the matrix V in (12) are equal, which follows directly from the momentum representation. Such a matrix is called a Toeplitz matrix and its properties are well known in the literature, see, e.g. [43]. It can be fully described by a single row and column only. Furthermore, a product of a finite Toeplitz matrix with any vector can be performed exactly using the FFT algorithm.

The algorithm to multiply a Toeplitz matrix V with a vector ψ is as follows (see appendix B.1 for a more detailed description):

- 1. A circulant vector **c** is formed from the first column and the first row of the matrix **V**.
- 2. Zeros are appended to the vector $\boldsymbol{\psi}$ to match the length of **c**.
- 3. A Fourier transformation of both the circulant vector **c** and the extended coefficient vector $\boldsymbol{\psi}$ is performed.
- 4. The two transformed vectors are multiplied and an inverse Fourier transformation is applied to the product.

The first half of the final vector now stores the matrix-vector multiplication result, while the second half is discarded.

If the couplings between different Floquet channels are considered, i.e. $m - m' \neq 0$, then the matrix V is of block form with all equal blocks on the same diagonal. Additionally, each block is of Toeplitz form. Such a matrix is called a Block Toeplitz matrix with Toeplitz Blocks (BTTB). The product of a BTTB matrix and any vector can be performed using a two-dimensional Fourier transformation algorithm in a similar way as a Toeplitz matrix-vector product, see appendix B.2 for a detailed description. The approach can be further extended to an arbitrary number of dimensions.

The algorithm to calculate the Toeplitz matrix-vector product can be considered as generalization of the well-known split operator technique (transformation to Fourier domain, multiplication and inverse transformation), see, e.g. [44], which is widely used to solve the TDSE. On the other hand, the algorithm presented here cannot be used to directly evaluate the product of a vector with a function of Toeplitz matrix, e.g. $\exp(-i\mathbf{V}\Delta t)\psi$. Nevertheless, the Toeplitz matrix-vector multiplication algorithm allows us to reduce the

number of Fourier and plane-wave components required to achieve high numerical accuracy and allows it to outperform the traditional split-operator technique.

2. Time propagation

Many different numerical methods to solve (10) could be used, for example explicit Runge–Kutta or Arnoldi–Krylov algorithms. However, to take advantage of the BTTB symmetry of the potential matrix V, the matrix-vector multiplications involving V must be implemented using efficient FFT routines with the method described above. In this work the Taylor expansion propagator is used. This method relies on the expansion of the propagator over a discrete time-step Δt in a Taylor series up to the desired order, so that the wave function expansion coefficients can be computed as

$$\psi(t + \Delta t) = \exp[-\mathbf{i}(\mathbf{T} + \mathbf{V})\Delta t]\psi(t)$$

= $[\mathbf{1} - \mathbf{i}(\mathbf{T} + \mathbf{V})\Delta t - \frac{1}{2}(\mathbf{T} + \mathbf{V})^2\Delta t^2 + ...]\psi(t),$
(13)

where each term in the expansion is evaluated iteratively. Hence, the numerical problem reduces to the evaluation of products $\mathbf{T} \cdot \boldsymbol{\psi}$, where **T** is diagonal, and $\mathbf{V} \cdot \boldsymbol{\psi}$, which is evaluated using the Toeplitz matrix-vector multiplication algorithm presented above. The accuracy can be controlled by choosing the order of expansion at each time-step. Although the propagator is not norm-conserving, if enough expansion orders are included norm conservation up to a desired numerical accuracy can be easily achieved. In this work, the expansion was truncated once the norm of the corrections to the wave function coefficients dropped below 10^{-16} . The Taylor expansion propagator, combined with the FFT algorithm for matrix-vector multiplication operations, allows to treat large Fourier expansion orders m explicitly. More sophisticated propagation methods that also rely on matrixvector products like Arnoldi-Krylov-propagators may be easily implemented.

3.1. Accuracy

The accuracy of the time-dependent Floquet Hamiltonian approach developed in this work is verified by comparing the wave function obtained by directly solving the TDSE in velocity gauge with the solution of the TDSE defined in (10). In both cases, identical plane-wave basis and propagator routines of the TDSE were used.

For all laser pulse parameters that were used in this work, the wave functions obtained from the time-dependent Floquet Hamiltonian approach and by directly solving the TDSE in velocity gauge were found to match up to numerical accuracy, if sufficiently many Fourier orders *m* were considered. The accuracy of the time-propagation procedure is determined by the time-step and Taylor expansion order. The maximum required number of Fourier components m_{max} can be determined from the plane-wave basis set by requiring that $|m_{\text{max}}| \omega > |\mathbf{k}|_{\text{max}}^2/2$, where $|\mathbf{k}|_{\text{max}}$ is maximum momenta described by the plane-wave basis. In practice, less Fourier components are sufficient.

An illustrative example is provided in figure 2 for ionization from a soft-core potential, which is defined in section 4.1, with $\omega = 1$ a.u. photon energy, $I = 2.4 \times 10^{18} \,\mathrm{W \, cm^{-2}}$ intensity and 5 fs full-width at half-maximum (FWHM) duration pulse. The spectra under similar laser pulse parameters were extensively investigated in previous works [15-19] and the calculation is further discussed in section 4.2, therefore here we only note that each Floquet channel provides the *m*-photon absorption channel, see figure 2(a). The final spectra, obtained by summation over all Floquet channels m, is indistinguishable from the spectra obtained by the direct solution of the TDSE in velocity gauge, see figure 2(b). Note, that the energy resolved spectrum is strongly modulated and does not show a smooth envelope, as might be expected from single-photon ionization. These modulations are the result of a large Stark shift of the initial state during the ionization process [18, 19].

The approach was tested to be accurate for photon energies ranging from 0.05 to 1 a.u.. Furthermore, it was accurate for pulses down to single cycle duration for both low and high frequencies. Therefore, the time-dependent Floquet Hamiltonian formalism is capable of fully describing the dynamics driven by intense and short laser pulses using the cycle integrated Hamiltonian for arbitrary laser parameters.

The accuracy of the numerical procedure is further dictated by the quality of the plane-wave basis set. In all the calculations presented in this work, a converged basis set in terms of maximum momenta $|\mathbf{k}|_{max}$ and spacing between momenta components Δk is used. Finally, note that atomic potentials with a long-range tail lead to a singularity at the origin in the momentum representation, i.e. $\widetilde{V}(\mathbf{k}=0) \rightarrow -\infty$. This singularity could be treated by, for example, a Landè subtraction procedure [34, 45]. Alternatively, the potential can be considered in a 'finite box', as in [46]. Finally, since adding a delta function to a momentum representation of a potential leads only to a trivial energy shift of the spectra, the singularity can be removed by introducing a new potential $\widetilde{V}_{\mathbf{k}-\mathbf{k}'} + \xi \delta_{\mathbf{k}-\mathbf{k}'}$ into (10) with $\xi \to \infty$, where $\delta_{\mathbf{k}-\mathbf{k}'}$ is the Kronecker delta function. Numerically this corresponds to setting all elements $\widetilde{V}_{\mathbf{k}-\mathbf{k}'=0}$ to zero. Here we use the latter approach as it is both simple and provides accurate results for all observables studied in this work.

3.2. Performance

The Toeplitz matrix approach described above allows to efficiently solve the time-dependent Floquet Hamiltonian formulation of TDSE in (10) using the FFT based matrix-vector multiplication. The use of FFT algorithm allows to achieve scaling proportional to $N \log(N)$ with respect to the size of the basis $N = N_K \times N_F$, where N_K is the number of plane-waves and N_F is the number of Fourier components. This scaling is illustrated as a function of the total number of basis elements N in figure 3 for different calculations with laser pulse parameters used in this work. The size of the plane-waves basis is varied between 512 and 4096 with the maximum momenta kept fixed. The number of Fourier components is varied between 1 and 401. The numerical effort is measured in terms of processor cycles spent solving

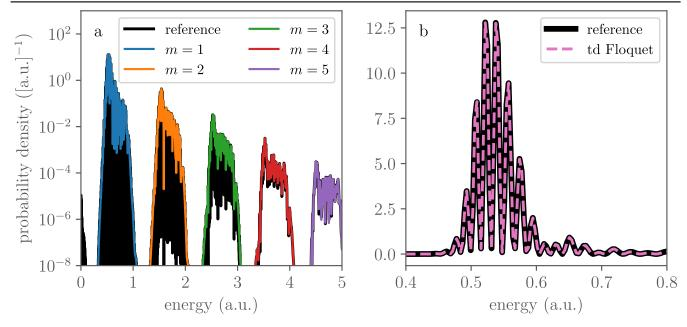


Figure 2. Energy resolved photoionization spectra after the pulse obtained by solving the TDSE in velocity gauge (black lines) compared with the spectra obtained using the time-dependent Floquet Hamiltonian approach (a) for each Floquet channel *m*; (b) combined spectra from all Floquet channels.

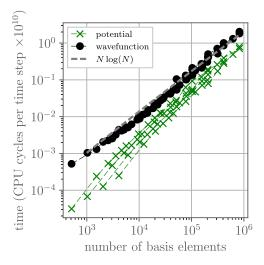


Figure 3. Numerical effort as a function of the total number of basis elements, evaluated in terms of processor cycles spent per single time-step for calculations with different basis sizes and pulse durations. Black dots indicate the effort required to compute a single time-step; green crosses—time effort required to update the Hamiltonian. Gray dashed line indicates the scaling $N \log(N)$.

the TDSE. The number of cycles is then divided by the total number of time-steps used, so that calculations using different pulse lengths could be directly compared. In addition, the expansion order of the Taylor propagator in (13) is kept fixed at 8. In an adaptive expansion scheme, the expansion order mainly depends on $|\mathbf{k}|_{\text{max}} \times \Delta t$.

The main effort required to solve the TDSE stems from updating the wave function at each time-step using the Taylor expansion method, which is illustrated by the black dots in figure 3. It scales proportionally to $N \log(N)$ as expected. The numerical effort required for different sizes of the plane-wave

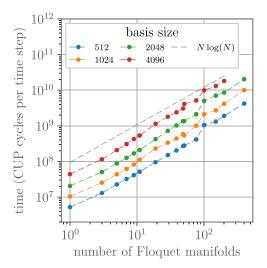


Figure 4. Numerical effort as a function of the number of Fourier components for different plane-wave basis sizes, evaluated in terms of processor cycles spent per single time-step; gray dashed line indicates the scaling $N \log(N)$.

basis is shown in figure 4. Again, the effort scales proportionally to $N_F \log(N_F)$ with the number of Fourier components. Additional numerical effort is required to update the elements of potential energy operator at every time step, since they depend on the laser field. This effort is illustrated by green crosses in figure 3. It can take up to 40% of the total effort. However, it scales linearly with the total number of basis elements since only $N_K \times N_F$ elements are stored in memory.

The time-dependent Floquet Hamiltonian method presented here cannot compete in efficiency with conventional approaches to solve TDSE that do not use Floquet expansion. The numerical effort required for the latter would be comparable to using just a single Floquet channel, see figure 4. However, the time-dependent Floquet Hamiltonian method does not aim to compete with the established approaches in terms of speed or accuracy, but rather to provide an efficient way to tackle large-scale Floquet problems in for short laser pulses. Therefore, the strength of the current approach is its ability to provide insight into the dynamics during the laser pulse, which is possible due to Floquet-like approach only.

1. Extension to more spatial dimensions

Although this work is limited to one-dimensional potentials, the generalization to more dimensions D for a plane-wave basis in Cartesian coordinates is straightforward. However, such an approach does not take advantage of the symmetry of the potential and therefore in general requires a large number of basis elements to be included into the Hamiltonian, which scales as $N_K^D \times N_F$. The corresponding increase of numerical effort can be extrapolated from figures 3 and 4.

A direct extension of the method to, e.g. a spherical coordinate system is not straightforward. The advantage of the plane-wave basis in Cartesian coordinates is the separation of any arbitrary potential in the KH reference frame into time-independent and time-dependent parts, as can be seen from (7), which allows us to calculate the coupling between the plane-wave components at each time-step efficiently. We did not find such a simple form for the expansion of the KH potential into spherical harmonics for linearly polarized fields.

A possible alternative approach to describe atoms in linearly polarized laser field beyond a single dimension is to use cylindrical coordinate system (see, e.g. [47]). Since the KH potential is symmetric around the laser polarization axis, a plane-wave expansion can be applied along this direction. The KH approach can also be formulated for a circularly polarized field, see, e.g. [47]. Finally, multi-pole expansion of the KH potential can be used, which allows for an efficient description using conventional quantum chemistry methods [31].

4. Dynamics driven by short laser pulses using the Kramers–Henneberger–Floquet representation

4.1. Model system

The time-dependent Floquet Hamiltonian approach is illustrated using the example of a 1D model atom, described by a soft-core potential

$$V(x) = -\frac{1}{\sqrt{x^2 + x_0^2}},$$
(14)

which has been widely used to study the dynamics of atoms in high intensity laser fields both analytically and numerically [27, 48]. In this work the softening parameter is chosen to be $x_0^2 = 2$, which leads to a binding energy equal to that of a hydrogen atom $I_p = 0.5$ a.u.. The laser pulse with a peak electric field F_0 is defined in terms of the classical electron trajectory introduced in (2) with a Gaussian envelope function [21]

$$\alpha(t) = \frac{F_0}{\omega^2} P(T\omega) \exp(-4\ln 2(t/T)^2) \cos(\omega t + \phi), \quad (15a)$$

$$P(T\omega) = \frac{1}{1 + 8\ln 2/(T\omega)^2}.$$
 (15b)

An envelope of T = 5 fs FWHM is used, unless specified otherwise. For all except few cycle pulses $P(T\omega) \sim 1$ holds.

Furthermore, laser intensity and frequency are chosen such that the maximum classical excursion length α_0 is equal to

$$\alpha_0 = \frac{F_0}{\omega^2} = 10 \text{ a.u.}$$
(16)

for all laser frequencies investigated. Since the KH potential depends only on the classical excursion length α_0 the eigenenergies of the cycle-averaged potential will have identical time-dependence. Nevertheless, the dynamics will still depend on the frequency via the spacing between Floquet channels. Therefore, the choice of a constant maximal α_0 will allow one to clearly separate the role of the cycle-averaged potential from the role of the laser frequency.

The typical eigenenergy spectra of the 1D cycle-averaged potential $V_0(x, \alpha_0)$ are depicted in figure 5(a) as a function of time during the pulse. They are obtained by diagonalizing the Hamiltonian in a single Floquet channel. The eigenenergies of $\mathcal{H}(t)$ strongly depend on the instantaneous intensity of the laser pulse due to the widening and the formation of the dichotomy of the cycle-averaged potential in figure 1 for increasing electron excursion α_0 .

In figure 5(b) the effective quantum numbers $n^* = \sqrt{-0.5/E_n}$ are plotted for bound states of $\mathcal{H}(t)$ as a function of time along the laser pulse. Bound states of a hydrogenic potential would lead to an infinite series of equally spaced n^* , which is the case at early times in figure 5(b). Deviation from a pure hydrogenic potential lead to an uneven spacing of n^* , referred to as quantum defect. In the case of the cycle-averaged potential and is clearly visible for the lowest eigenstates. On the other hand, although the energy of the higher (n > 3) eigenstates is lowered due to the widening of the cycle-averaged potential, n^* stay approximately equidistant, indicating that these states are determined by the long-range Coulomb tail of the cycle-averaged potential and are not strongly influenced by its dichotomy.

All the calculations presented further in this work were done using 2048 plane-wave basis states with momenta equidistantly spaced by $\Delta k = 2\pi/2000$ a.u.. A time-step of $\Delta t = 0.1$ a.u. was used for the propagation, which we found sufficient to obtain converged ionization probabilities. The ground state was obtained by diagonalizing the Hamiltonian defined by (10) with $\alpha_0 = 0$ for a single m = 0 Floquet channel. Finally, the carrier-envelope phase was set to $\phi = 0$ in all calculations.

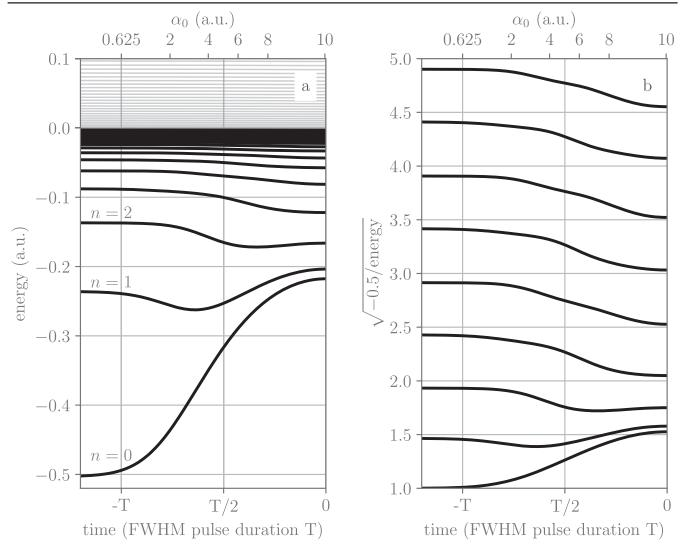


Figure 5. Eigenenergies (a) and effective quantum numbers (b) of the cycle-averaged soft-core potential (see equations (3*a*) and (14)) as a function of time along the pulse envelope (bottom axis) and classical excursion length α_0 (top axis) for a maximal excursion length of $\alpha_0 = 10$ a.u. and a pulse defined in (15).

4.2. High-frequency

The KH approach was originally proposed in the context of high-laser frequencies, for which the underlying dynamics is by now mostly well understood, see [3, 4] for comprehensive reviews. Therefore, the high-frequency case provides a good reference point to illustrate the influence of the pulse envelope on the dynamics induced by high-intensity laser fields using the time-dependent Floquet Hamiltonian approach developed here. We choose a laser frequency of $\omega = 1$ a.u. ~27 eV, substantially larger than the field-free ionization potential. Accordingly, the peak laser intensity is set to $I = 2.4 \times 10^{18}$ W cm⁻², so that the maximum electron excursion length is $\alpha_0(t = 0) = 10$ a.u.. Note that for these laser parameters, non-dipole effects contribute negligibly to the dynamics [49]. Hence, we safely work in the dipole approximation.

The population in the Floquet channels m = 0 and 1 as a function of time is depicted in figure 6(a). During the initial part of the pulse around 30% of the population is transferred

from m = 0 to the m = 1 Floquet channel, indicating a onephoton absorption process. The population transfer stops, when the adiabatic stabilization regime is reached. Around the peak of the pulse, despite the rapid increase of field strength, population in each Floquet channel m stays approximately constant, implying that the Floquet channels are decoupled as predicted by the high-frequency Floquet theory [50]. As the field intensity decreases at the end of the pulse, another 20% of the population is transferred to the m = 1 Floquet channel by single photon absorption. The remaining Floquet channels (m > 1) contain $\ll 1\%$ of the population after the pulse.

1. Non-adiabatic excitations

Projecting the population in each Floquet channel m onto the eigenstates of $\mathcal{H}(t)$ reveals that the ionization process is adiabatic, see figure 6(b). The population in the m = 0 subspace stays in the ground state throughout the dynamics and no substantial transitions due to the time-dependence of $\mathcal{H}(t)$ takes place. In this case, the ionization process can be described in terms of a discrete state that belongs to the m = 0 Floquet channel embedded into the continuum of

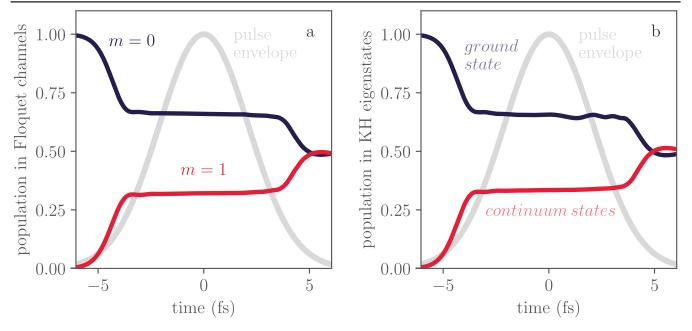


Figure 6. (a) Population in m = 0 and m = 1 Floquet channels as a function of time and (b) population in the ground state and the continuum states of the KH potential as a function of time for a laser pulse with frequency $\omega = 1$ a.u., intensity $I = 2.4 \times 10^{18}$ W cm⁻² and duration T = 5 fs FWHM pulse.

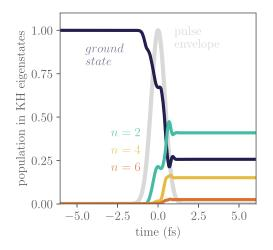


Figure 7. Population in the ground state and n = 2, 4, 6 excited states of the cycle-averaged potential in the m = 0 Floquet channel as a function of time for the same pulse as in figure 6 but with T = 1 fs FWHM pulse.

states that belong to the m = 1 channel, as assumed within the high-frequency approximation [50]. Furthermore, once adiabatic stabilization sets in, the envelope of the laser pulse plays a minor role.

The adiabatic picture is not applicable for a shorter laser pulse with the same peak intensity. In this case, due to the rapid change of the eigenstates, non-adiabatic excitations from the ground to the excited states occur as is shown in figure 7 for a T = 1 fs FWHM pulse. However, the population stays in the m = 0 Floquet channels, i.e. no photons are absorbed from the field indicating that the excitations are induced by the envelope of the pulse. This is confirmed by excitations of even-parity states only, as absorption of a photon would lead to the excitation of odd-parity states. At the end of the pulse, the excited states of $\mathcal{H}(t)$ transform to the corresponding field-free states. Such non-adiabatic transitions [51] were investigated in [21] using the envelope Hamiltonian formalism, where it was shown that they can be quantified using time-dependent perturbation theory.

4.3. Intermediate-frequency

A range of 'intermediate' frequencies can be defined, where the laser frequency is smaller than the binding energy of the field-free potential, but larger than the binding energy of the cycle-averaged potential at peak intensity. We will show, that for such 'intermediate' frequencies, the field-free ground state does not simply adiabatically connect to the ground state of $\mathcal{H}(t)$, as in the high-frequency case. Instead, it undergoes a series of crossings with excited states that belong to higher Floquet channels.

We choose a laser frequency of $\omega = 0.4$ a.u. ~ 10.9 eV and an intensity of $I = 9 \times 10^{16} \text{ W cm}^{-2}$. Therefore, two photons are required for ionization, however the photon energy is still twice the binding energy of the cycle-averaged potential at the peak of the pulse, see figure 5(a).

The time-dependent populations in the m = 0, 1 and 2 Floquet channels, which are shown in figure 8(a), immediately suggest that ionization proceeds in a sequential manner via the intermediate m = 1 channel. This is confirmed by the time-dependent population in the eigenstates of $\mathcal{H}(t)$ depicted in figure 8(b). While the ground state of the m = 0 Floquet channel is rapidly depopulated, the population is transferred to the odd-parity excited states of the m = 1 channel, i.e. via one-photon transition. From these states, the population is slowly transferred to the m = 2 channel, i.e. ionized via absorption of a further photon.

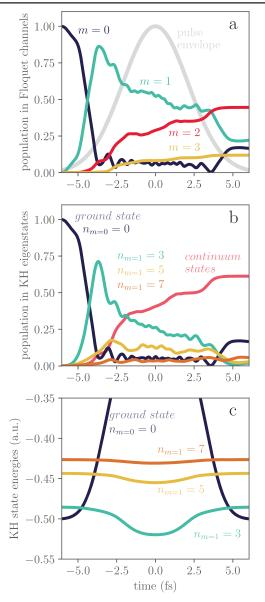


Figure 8. (a) Population in m = 0, 1 and m = 2 Floquet channels as a function of time; (b) population in the ground state of the m = 0 Floquet channel, n = 3, 5, 7 excited states of the m = 1 Floquet channel and continuum states of $\mathcal{H}(t)$ as a function of time for a laser pulse of $\omega = 0.4$ a.u. frequency and $I = 9 \times 10^{16}$ W cm⁻² intensity; (c) energies of the n = 3, 5, 7 excited states from the m = 1 Floquet channel as a function of time, with the ground state energy of the m = 0 Floquet channel.

The dynamics in figures 8(a) and (b) can be understood in terms of the evolution of $\mathcal{H}(t)$ eigenstates during the pulse, shown in figure 8(c). At the beginning of the pulse the energy of the ground states rapidly increases and undergoes a series of crossings with the excited states that belong to the m = 1Floquet channel. At each of these crossings, a fraction of ground state population is transferred to the excited state. As the energy of the ground state decreases at the end of the pulse, the population is exchanged again at the second crossing. Between these crossings, a small but significant coupling of the states leads to small Rabi oscillations that are seen around t = 0 in figure 8(b). The two transitions that occur at the crossings of the ground and excited states of $\mathcal{H}(t)$ lead to interference that depends on the phase accumulated in each state in between. This phase in turn depends on both the energy differences and the couplings between the states. Since the time between two crossings depends on the pulse duration it strongly influences the final population after the pulse, as seen in figure 9(a).

The origin of oscillations in figure 9(a) is further elucidated by the evolution of excited-state populations during the pulse. In figures 9(c) and (d) these populations are shown for pulse durations, when either n = 0 or n = 3 state is predominantly populated after the pulse. Initially the dynamics in both cases is very similar. Clear differences emerge only after the second crossing between the states, indicating that interference effects determine the final populations.

The final populations oscillate with well-defined frequencies as the pulse duration changes, see figure 9(b). The biggest amplitude oscillation is between the ground and n = 3 state, which is to be expected since the coupling between these states is at least a factor of two larger than between any other states and n = 3 state is the first one to undergo a crossing with the ground state. The time-window of strong interaction with the ground state is also longest for the n = 3 state, since the crossing occurs at the beginning of the pulse, where the energy-time gradient is not as steep as for higher-energy states.

Unlike the final population of each state in figure 9(a), which requires one to consider all interactions, we found that the frequencies of oscillation of final populations in figure 9(b) are determined mainly by the dynamics of the ground and a single excited state. The presence of higherenergy states does not significantly perturb these frequencies, since they mainly depend on the phase difference accumulated between the times of crossing of the two states. These times in turn depend on their energy difference—the higher the energy of the excited state, the later the first crossing will occur. Higher-energy states contribute to smaller frequencies reducing their influence.

Interaction of the ground state with any individual excited state can be readily described by a Landau–Zener– Stückelberg (LZS) interference process [52, 53]. In case of multiple states with non-trivial time-dependence of energies and couplings, the interconnected LZS transitions lead to complicated and rich dynamics. Nevertheless, characteristic features prevail. The ground state will be depleted sequentially transferring population to higher excited states at later times. Therefore later crossings will become less important due to weaker couplings and the smaller population available for transfer. Hence, the traces of single state dynamics show up in figure 9(b) even for very high laser intensities.

4.4. Low frequencies

Although the KH approach was originally proposed to study the interaction of atoms with high-frequency laser fields, it was speculated that it could also be applicable for low-frequency and high intensity radiation [32, 33, 54, 55]. More recently, the KH approach and in particular the properties of the

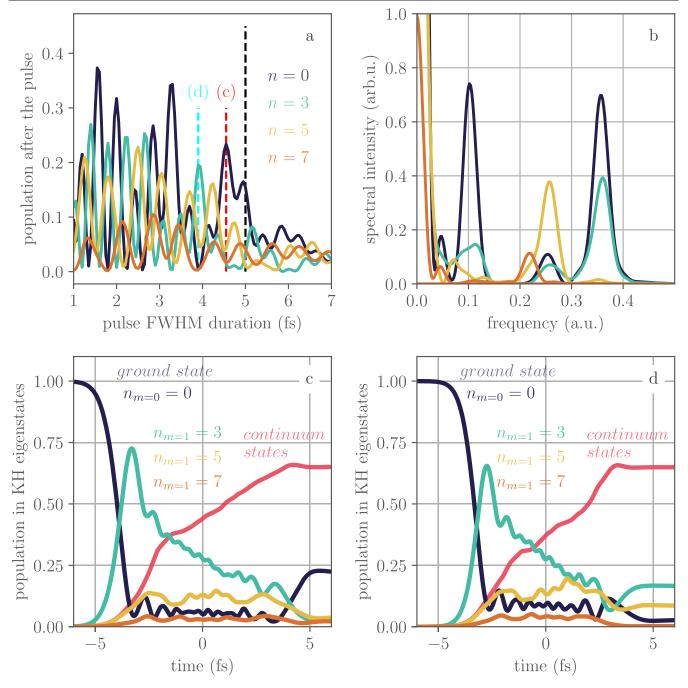


Figure 9. (a) Population after the pulse in the ground state and n = 3, 5, 7 excited states as a function of pulse duration for $\omega = 0.4$ a.u. frequency and $I = 9 \times 10^{16}$ W cm⁻² maximum intensity; the vertical dashed line indicates the pulse duration used in figure 8 and pulse durations when the n = 0 and n = 3 states dominate; (b) frequency of final population oscillations for each excited state; (c) and (d) show the time-dependent population in the excited states of $\mathcal{H}(t)$ during the pulse for pulse durations when n = 0 and n = 3 states are dominantly populated after the pulse (indicated by vertical dashed lines in (a)).

cycle-averaged potential was used to explain the nonlinear Kerr effect in laser filamentation [56] and acceleration of neutral atoms in laser fields [57]. The time-dependent Floquet Hamiltonian formalism developed here allows one to directly investigate the KH approach for frequencies that are much smaller than the ionization potential.

We choose the laser frequency of $\omega = 0.057$ a.u., which corresponds to $\lambda = 800$ nm wavelength radiation, and $I = 3.7 \times 10^{13}$ W cm⁻² intensity, so that the maximal electron excursion length is again $\alpha_0 = 10$ a.u.. Therefore, the eigenenergies of $\mathcal{H}(t)$ and its dependence on the pulse shape shown in figure 5 is identical to the high and intermediate-frequency cases analyzed above. The FWHM duration of the pulses is set to T = 30 fs. However, the essential results presented here do not depend sensitively on the duration of the pulse. Note that in order to obtain converged results, 201 Floquet channels ($\pm 100 \omega$) are treated explicitly in the numerical calculation.

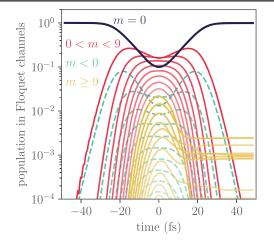


Figure 10. Population in Floquet channels *m* as a function of time for a laser pulse of $\omega = 0.057$ a.u. frequency and $I = 3.7 \times 10^{13}$ W cm⁻² intensity. The $m \ge 9$ channels are above the ionization thresholds.

The population in Floquet channels as a function of time is plotted in figure 10. Almost all of the population is transferred to higher Floquet channels at the peak of the pulse and then returns to the m = 0 channel at the end of the pulse. Therefore, these transitions are virtual, which is in contrast to high and intermediate-frequency cases. This is not surprising, however, since for the given laser field parameters the total ionization is less than 1% and most of the population is expected to stay in the ground state after the pulse.

Projecting the population at the peak of the pulse onto the instantaneous eigenstates of $\mathcal{H}(t)$ in figure 11(a) reveals that the population is distributed over many states. Crucially, no single state is dominating. Also, many Floquet channels are populated during the peak of the pulse, as is shown in figure 11(b). An increase of the field intensity leads to a broadening of the distribution over both the excited states *n* and also over Floquet channels *m*.

Virtual excitations created in multiple Floquet channels can be understood qualitatively within the Floquet picture. Since the interaction strength between states that belong to different channels is much larger than the energy spacing between them, a quasi-continuum of states is created. In this situation, the eigenstates of $\mathcal{H}(t)$ do not correspond to any adiabatic or nearly adiabatic states of the field driven system. Therefore, the wave function, which stays nearly identical to that of the field-free ground state, is distributed over many excited states in the KH reference frame. The redistribution occurs at avoided crossings between states that belong to different Floquet channels, similarly as in the intermediatefrequency case. However, for low frequencies many more avoided crossings become important.

For sufficiently large peak field strengths a regime may exist, where $\mathcal{H}(t)$ becomes applicable [32, 54, 55]. However, by the time this intensity of the laser pulse is reached, the wave function is already distributed over the excited states of $\mathcal{H}(t)$. Therefore, in order to apply the KH approach at low

laser frequencies, it is essential to consider the transformation of the field-free ground state wave function to the 'fielddressed' KH picture during the switching-on of the pulse.

5. Summary and conclusions

We have developed a time-dependent Floquet Hamiltonian approach formulated in the KH reference frame to study dynamics driven by short and intense laser pulses. It constitutes a systematic and flexible extension of the Envelope Hamiltonian [21] applicable for arbitrary frequencies and provide a convenient and efficient way to propagate Floquet Hamiltonians.

Numerical application of Floquet approaches is often hampered by the rapid increase of the number of Fourier components required to describe the Hamiltonian. Therefore, we have devised an efficient numerical procedure to propagate the Floquet Hamiltonian which is able to overcome the hurdle of large expansions. Indeed, we have performed calculations for laser parameters, for which several hundred Floquet channels had to be considered explicitly. Key element is the formulation of the problem in the momentum representation, which is particularly suited for the KH reference frame as it allows us to separate the components of the fieldfree potential from the field-dependent ones. We further use the formalism of Toeplitz matrices and the FFT algorithm to achieve a favorable scaling with Floquet channels. However, unlike the split-operator methods that also rely on FFT, the Toeplitz approach is numerically exact for finite-size matrices. For Floquet problems it allows us to truncate the basis to only several Floquet channels. Yet, the method can be applied to any other Fourier basis to achieve an efficient and accurate propagation.

The main advantage of the method is its ability to extend the KH approach, which is particularly suited for high-frequency and high-intensity fields, to the limit of very short pulses. Thereby, we can investigate physical effects that emerge at high intensities and can only be understood by explicitly considering the time-evolution of the pulse envelope.

We have shown that the pulse envelope exerts control over two types of dynamics. For very short pulses, the rapid change of the eigenstates of $\mathcal{H}(t)$ over time leads to non-adiabatic excitations. They are induced by the pulse envelope and therefore do not involve the absorption of any photons from the field. Thus, even for very high frequencies they can lead to significant population in low lying bound states.

The second type of transitions, sensitive to the pulse envelope, occurs at the crossings between the discrete eigenstates of $\mathcal{H}(t)$ that belong to different Floquet channels, as their energy changes along the pulse. Although dynamics at each crossing can be easily understood in terms of LZS theory, in our case multiple states are strongly coupled evading simple interpretations. Nevertheless, strong features due to the coupling between individual states can be discerned, which is quite remarkable, considering the high intensities used. They lead to a large sensitivity of final state

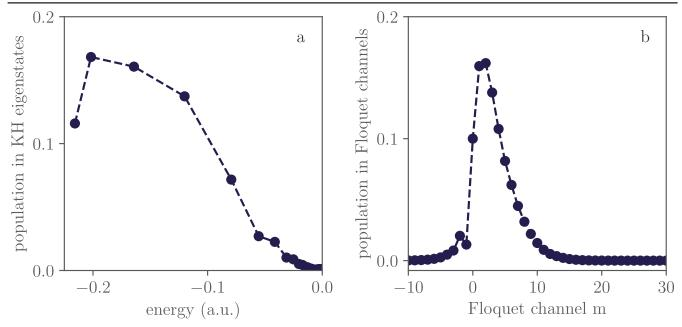


Figure 11. Population in (a) the bound states of $\mathcal{H}(t)$ and (b) in the Floquet channels at the peak of the laser pulse for $\omega = 0.057$ a.u. frequency and $I = 3.7 \times 10^{13}$ W cm⁻² intensity.

populations to the pulse duration providing a possible route for their coherent control.

An extreme case for our KH approach is the low-frequency limit, when the photon energy is much smaller than the binding energy of the electron. In this case, the population is transferred between the bound states of $\mathcal{H}(t)$ at their crossings, which are very dense due to the small energy spacing between the Floquet channels, resulting in a rapid distribution of the population over many eigenstates of $\mathcal{H}(t)$ before any populations has a chance to reach continuum states.

To summarize, the time-dependent Floquet Hamiltonian approach presented here provides a convenient basis for short laser pulses and for all but the smallest photon energies. In all investigated cases, including few-cycle pulses, the approach was able to provide accurate numerical results indistinguishable from the ones obtained using conventional techniques of propagating the TDSE. However, unlike the conventional TDSE propagators, the time-dependent Floquet Hamiltonian method allows one to obtain insight into dynamics that crucially depend on the pulse envelope. Such dynamics will become particularly important for short and intense pulses generated by FEL facilities, which often devise unusual pulse shapes, or for investigating the dynamics of states dressed by unusually shaped pulses such as used in [12].

The richest envelope-dependent dynamics is observed in the intermediate-frequency range. For multi-electron systems, this energy range will be much more extended due to the ubiquitous presence of core and double excitations, which lead to a rich energy structure even for very high photon energies. Therefore, we expect that for such systems the timedependent Floquet Hamiltonian formalism presented here will be even more valuable.

Appendix A. Derivation of the time-dependent Floquet formalism

A.1. Expansion of the Kramers–Henneberger potential into Fourier components

In this work, the potential in the KH reference frame is expanded into Fourier and plane-wave components as

$$V(\mathbf{r}, t) = \sum_{m} \int d^{3}k \ \widetilde{V}_{m}(\mathbf{k}, t) \ e^{-im\omega t} \ e^{i\mathbf{k}\cdot\mathbf{r}}.$$
 (A1)

To determine the expansion coefficients $\widetilde{V}_m(\mathbf{k}, t)$, let us first consider only the expansion into the Fourier components

$$V(\mathbf{r}, t) = \sum_{m} \widetilde{V}_{m}(\mathbf{r}, t) e^{-im\omega t}, \qquad (A2)$$

which are determined by

$$\widetilde{V}_{m}(\mathbf{r}, t) = \frac{1}{T_{\omega}} \int_{0}^{T_{\omega}} dt' \, \overline{V}(\mathbf{r}, t, t') \, \mathrm{e}^{\mathrm{i}m\omega t'}.$$
(A3)

The time-integration in (A3) is performed only over t', i.e. the periodic oscillation of the two-time potential

$$\overline{V}(\mathbf{r}, t, t') = V('). \tag{A4}$$

Nevertheless, this provides an *exact* representation of the full time-dependent potential $V(\mathbf{r}, t)$, as is easily verified by inserting (A3) into (A2):

$$V(\mathbf{r}, t) = \sum_{m} \left(\frac{1}{T_{\omega}} \int_{0}^{T_{\omega}} dt' \, \overline{V}(\mathbf{r}, t, t') \, \mathrm{e}^{\mathrm{i}m\omega t'} \right) \mathrm{e}^{-\mathrm{i}m\omega t}$$
$$= \frac{1}{T_{\omega}} \int_{0}^{T_{\omega}} dt' \, \overline{V}(\mathbf{r}, t, t') \sum_{m} \mathrm{e}^{\mathrm{i}m\omega(t'-t)}$$
$$= \int_{0}^{T_{\omega}} dt' \, \overline{V}(\mathbf{r}, t, t') \, \delta_{\omega}(t'-t) = V(\mathbf{r}, t), \quad (A5)$$

where the definition of the Dirac delta function

$$\delta_{\omega}(t'-t) = \frac{\omega}{2\pi} \sum_{m} e^{im\omega(t'-t)} = \frac{1}{T_{\omega}} \sum_{m} e^{im\omega(t'-t)}$$
(A6)

was used. Note that $\delta_{\omega}(t'-t)$ is periodic, with the period $T_{\omega} = 2\pi/\omega$. However, its use is justified since $\overline{V}(\mathbf{r}, t, t' + T_{\omega}) = \overline{V}(\mathbf{r}, t, t')$ and the integration in (A5) can be limited to the range $t' \in [0, T_{\omega})$.

A.2. Expansion of the Kramers–Henneberger potential into plane-wave components

The Fourier components $\widetilde{V}_m(\mathbf{r}, t)$ are further expanded into the basis of plane-waves. Using the definition of the potential in (A3) and (A4) the expansion coefficients can be written as (see also [29] for a similar derivation)

$$\widetilde{V}_m(\mathbf{k}, t) = \frac{1}{(2\pi)^3} \int d^3 r \ \widetilde{V}_m(\mathbf{r}, t) \, \mathrm{e}^{-\mathrm{i}\mathbf{k}\cdot\mathbf{r}}$$
(A7*a*)

$$= \frac{1}{(2\pi)^3} \frac{1}{T_{\omega}} \int_0^{T_{\omega}} \mathrm{d}t' \left(\int \mathrm{d}^3 r \ \overline{V}(\mathbf{r}, t, t') \, \mathrm{e}^{-\mathrm{i}\mathbf{k}\cdot\mathbf{r}} \right) \mathrm{e}^{\mathrm{i}m\omega t'} \quad (A7b)$$

$$= \frac{1}{(2\pi)^3} \frac{1}{T_{\omega}} \int_0^{T_{\omega}} \mathrm{d}t' \left(\int \mathrm{d}^3 r \ V(\mathbf{r} + \boldsymbol{\alpha}(t, t')) \ \mathrm{e}^{-\mathrm{i}\mathbf{k}\cdot\mathbf{r}} \right) \mathrm{e}^{\mathrm{i}m\omega t'}$$
(A7c)

$$= \frac{1}{T_{\omega}} \int_0^{T_{\omega}} \mathrm{d}t' \, \widetilde{V}(\mathbf{k}) \, \mathrm{e}^{\mathrm{i}\mathbf{k}\cdot\boldsymbol{\alpha}(t,t')} \, \mathrm{e}^{\mathrm{i}m\omega t'}, \qquad (A7d)$$

where $\widetilde{V}(\mathbf{k})$ is the projection of the field-free potential on the **k**th plane-wave

$$\widetilde{V}(\mathbf{k}) = \frac{1}{(2\pi)^3} \int_{-\infty}^{\infty} \mathrm{d}^3 r' \, \mathrm{V}(\mathbf{r}') \, \mathrm{e}^{-\mathrm{i}\mathbf{k}\cdot\mathbf{r}'},\tag{A8}$$

with $\mathbf{r}' = \mathbf{r} + \boldsymbol{\alpha}(t, t')$. Using

$$\alpha(t, t') = \alpha_0(t) \cos(\omega t' + \phi) \tag{A9}$$

and applying the Jacobi–Anger expression, the plane-wave Fourier components $\widetilde{V}_m(\mathbf{k}, t)$ can be further expressed as

$$\widetilde{V}_{m}(\mathbf{k}, t) = \widetilde{V}(\mathbf{k}) \, \mathrm{i}^{|m|} \, J_{|m|}(\mathbf{k} \cdot \boldsymbol{\alpha}_{0}(t)) \, \mathrm{e}^{-\mathrm{i}m\phi}, \qquad (A10)$$

where J_m is the ordinary Bessel function of the 1st kind of order m.

A.3. Derivation of the TDSE for the coupled Fourier and planewave components

After expanding the wave function in terms of Fourier and plane-wave components

$$\Psi_{\rm KH}(\mathbf{r}, t) = \sum_{m} \int d^3k \ \widetilde{\psi}_m(\mathbf{k}, t) \ e^{-im\omega t} \ e^{i\mathbf{k}\cdot\mathbf{r}} \qquad (A11)$$

the expansion coefficients $\tilde{\psi}_m(\mathbf{k}, t)$ are determined by inserting (A1) and (A11) into the TDSE

$$i\frac{\partial}{\partial t}\Psi_{\rm KH}(\mathbf{r},t) = -\frac{1}{2}\nabla\Psi_{\rm KH}(\mathbf{r},t) + V(\mathbf{r},t)\Psi_{\rm KH}(\mathbf{r},t).$$
(A12)

After projecting on the **k**th plane-wave component, the TDSE becomes

$$\sum_{m} e^{-im\omega t} \left(i \frac{\partial}{\partial t} \widetilde{\psi}_{m}(\mathbf{k}, t) + m\omega \ \widetilde{\psi}_{m}(\mathbf{k}, t) \right)$$
$$= \sum_{m} e^{-im\omega t} \left(\frac{\mathbf{k}^{2}}{2} \widetilde{\psi}_{m}(\mathbf{k}, t) + \sum_{m'} \int d^{3}k' \ \widetilde{V}_{m'}(\mathbf{k} - \mathbf{k}', t) \ \widetilde{\psi}_{m}(\mathbf{k}', t) e^{-im'\omega t} \right).$$
(A13)

Collecting the terms proportional to $e^{-im\omega t}$ we obtain

$$\sum_{m} e^{-im\omega t} \left[\left(\frac{\mathbf{k}^{2}}{2} - m\omega \right) \widetilde{\psi}_{m}(\mathbf{k}, t) + \sum_{m'} \int d^{3}k' \, \widetilde{V}(\mathbf{k} - \mathbf{k}', t) \, \widetilde{\psi}(\mathbf{k}', t) - i \frac{\partial}{\partial t} \widetilde{\psi}_{m}(\mathbf{k}, t) \right] = 0, \qquad (A14)$$

where we have used that

$$\sum_{m,m'} e^{-im\omega t} e^{-im'\omega t} \widetilde{V}_{m'}(\mathbf{k} - \mathbf{k}', t) \widetilde{\psi}_{m}(\mathbf{k}', t)$$

$$= \sum_{m''} e^{-im''\omega t} \sum_{m} \widetilde{V}_{m''-m}(\mathbf{k} - \mathbf{k}', t) \widetilde{\psi}_{m}(\mathbf{k}', t)$$

$$= \sum_{m} e^{-im\omega t} \sum_{m'} \widetilde{V}_{m-m'}(\mathbf{k} - \mathbf{k}', t) \widetilde{\psi}_{m'}(\mathbf{k}', t) \quad (A15)$$

and where m'' = m + m' was used in the second line together with relabeling of the indexes in the last line. (A14) is satisfied, if the expression in brackets is zero for all times *t* and for all *m* and **k**. This condition leads to the coupled system of equations for the Fourier and plane-wave components of the wave function

$$i\frac{\partial}{\partial t}\widetilde{\psi}_{m}(\mathbf{k}, t) = \left(\frac{\mathbf{k}^{2}}{2} - m\omega\right)\widetilde{\psi}_{m}(\mathbf{k}, t) + \sum_{m'}\int d^{3}k' \,\widetilde{V}_{m-m'}(\mathbf{k} - \mathbf{k}', t) \,\widetilde{\psi}_{m'}(\mathbf{k}', t).$$
(A16)

Inserting the definition for $\widetilde{V}_{m-m'}(\mathbf{k} - \mathbf{k}', t)$ from (A10) leads to the (8), which is the main equation used in this work.

Appendix B. Matrix-vector multiplication with Toeplitz and BTTB (Block Toeplitz with Toeplitz Blocks) matrices

B.1. Toeplitz matrix

A matrix is Toeplitz if each of its diagonals is formed of equal elements. To describe a Toeplitz matrix only the knowledge of its 1st column and 1st row are required. Any $N \times N$ Toeplitz matrix can be cast into a $2N \times 2N$ circulant matrix, which has identical rows and where each row is shifted to the right by one element with respect to the previous row, with rightmost element of the row transferred to the leftmost

position. For example, a 3×3 Toeplitz matrix **T** can be transformed into a circulant matrix **C** as

$$\mathbf{T} = \begin{bmatrix} \mathsf{T}_0 & \mathsf{T}_{-1} & \mathsf{T}_{-2} \\ \mathsf{T}_1 & \mathsf{T}_0 & \mathsf{T}_{-1} \\ \mathsf{T}_2 & \mathsf{T}_1 & \mathsf{T}_0 \end{bmatrix} \Rightarrow \mathbf{C} = \begin{bmatrix} \mathsf{T}_0 & \mathsf{T}_{-1} & \mathsf{T}_{-2} & 0 & \mathsf{T}_2 & \mathsf{T}_1 \\ \mathsf{T}_1 & \mathsf{T}_0 & \mathsf{T}_{-1} & \mathsf{T}_{-2} & 0 & \mathsf{T}_2 \\ \mathsf{T}_2 & \mathsf{T}_1 & \mathsf{T}_0 & \mathsf{T}_{-1} & \mathsf{T}_{-2} & 0 \\ 0 & \mathsf{T}_2 & \mathsf{T}_1 & \mathsf{T}_0 & \mathsf{T}_{-1} & \mathsf{T}_{-2} \\ \mathsf{T}_{-2} & 0 & \mathsf{T}_2 & \mathsf{T}_1 & \mathsf{T}_0 & \mathsf{T}_{-1} \\ \mathsf{T}_{-1} & \mathsf{T}_{-2} & 0 & \mathsf{T}_2 & \mathsf{T}_1 & \mathsf{T}_0 \end{bmatrix},$$
(B1)

where zero was appended in each row to concatenate a Toeplitz matrix row with its column, and an arbitrary number of zeros can be used when forming a circulant matrix.

Multiplication of a circulant matrix **C** and a vector $\tilde{\mathbf{x}}$ is equal to a convolution between the first column of the circulant matrix $\mathbf{C}_{n0} \equiv \mathbf{c}$ and the vector $\tilde{\mathbf{x}}$. Hence, from the convolution theorem it follows that

$$\hat{\mathbf{b}} = \mathbf{C} \cdot \tilde{\mathbf{x}} = \mathbf{c} \star \tilde{\mathbf{x}},$$

$$\mathcal{FT}(\mathbf{c} \star \tilde{\mathbf{x}}) = \mathcal{FT}(\mathbf{c}) \ \mathcal{FT}(\tilde{\mathbf{x}}) = \mathcal{FT}(\tilde{\mathbf{b}}),$$
(B2)

where \star denotes the convolution operation and \mathcal{FT} is the discrete Fourier transformation.

To efficiently multiply a vector \mathbf{x} by a general Toeplitz matrix \mathbf{T} we need to: (i) form a column of the circulant matrix \mathbf{c} from the 1st column and the 1st row of the Toeplitz matrix \mathbf{T} ; (ii) append the vector \mathbf{x} with zeros forming an extended vector $\tilde{\mathbf{x}}$ that has the same length as the vector \mathbf{c} ; (iii) perform the Discrete Fourier Transformation of the vectors \mathbf{c} and $\tilde{\mathbf{x}}$, multiply them together element-by-element and perform the inverse discrete Fourier transformation of the product. The result will be stored in the first *N* elements, where *N* is the size of the original vector. For the example in (B1):

where

$$\mathbf{b} = \mathbf{T} \cdot \mathbf{x} \Rightarrow \tilde{\mathbf{b}} = \mathbf{c} \cdot \tilde{\mathbf{x}},$$

$$\mathbf{T} \Rightarrow \mathbf{c} = \begin{bmatrix} \mathsf{T}_0 \\ \mathsf{T}_1 \\ \mathsf{T}_2 \\ 0 \\ \mathsf{T}_{-2} \\ \mathsf{T}_{-1} \end{bmatrix}, \qquad \mathbf{x} = \begin{bmatrix} X_0 \\ X_1 \\ X_2 \end{bmatrix} \Rightarrow \tilde{\mathbf{x}} = \begin{bmatrix} X_0 \\ X_1 \\ X_2 \\ 0 \\ 0 \\ 0 \end{bmatrix},$$

and

$$\tilde{\mathbf{b}} = \mathcal{F}\mathcal{T}^{-1}(\mathcal{F}\mathcal{T}(\mathbf{c}) \ \mathcal{F}\mathcal{T}(\tilde{\mathbf{x}})),$$

$$\mathbf{b}_i = \tilde{\mathbf{b}}_i \text{ for } i < 3.$$
(B3)

B.2. BTTB matrix

A Block Toeplitz with Toeplitz Block, or BTTB matrix, is a block matrix where the blocks are of Toeplitz form and the blocks on each diagonal are identical. For example, assume a BTTB matrix **B** with 3×3 blocks, where each block is a Toeplitz matrix **T**_m of the from in (B1)

$$\mathbf{B} = \begin{bmatrix} \mathbf{T}_{0} & \mathbf{T}_{-1} & \mathbf{T}_{-2} \\ \mathbf{T}_{1} & \mathbf{T}_{0} & \mathbf{T}_{-1} \\ \mathbf{T}_{2} & \mathbf{T}_{1} & \mathbf{T}_{0} \end{bmatrix} \text{ with } \mathbf{T}_{m} = \begin{bmatrix} \mathsf{T}_{m,0} & \mathsf{T}_{m,-1} & \mathsf{T}_{m,-2} \\ \mathsf{T}_{m,1} & \mathsf{T}_{m,0} & \mathsf{T}_{m,-1} \\ \mathsf{T}_{m,2} & \mathsf{T}_{m,1} & \mathsf{T}_{m,0} \end{bmatrix}.$$
(B4)

To calculate the dot product of a BTTB matrix **B** and a vector **x** one has to (i) form a 2D circulant matrix **C**, where each column is the circulant vector for a Toeplitz block \mathbf{T}_m ; (ii) reshape the vector **x** into a matrix $\tilde{\mathbf{X}}$ that has the same shape as the circulant matrix **C** by filling the lower half and the right half of $\tilde{\mathbf{X}}$ with zeros; (iii) perform the 2D Discrete Fourier Transformation of the matrices **C** and $\tilde{\mathbf{X}}$, multiply them together element-by-element and perform inverse 2D Discrete Fourier Transformation of the product. The result will be stored in the upper left corner of size $N \times M$, where N is the size of each Toeplitz block \mathbf{T}_m and M is the number of block. For the example in (B4) the procedure is

 $\mathbf{d} = \mathbf{B} \cdot \mathbf{x} \Rightarrow \tilde{\mathbf{D}} = \mathbf{C} \cdot \tilde{\mathbf{X}},$

where

and

$$\tilde{\mathbf{D}} = \mathcal{F}T_{2D}^{-1}(\mathcal{F}T_{2D}(\mathbf{C}) \ \mathcal{F}T_{2D}(\tilde{\mathbf{X}})),$$

$$\mathbf{d}_{i+3j} = \tilde{\mathbf{D}}_{i,j} \text{ for } i, j < 3.$$
(B5)

ORCID iDs

Lukas Medišauskas (b) https://orcid.org/0000-0001-6997-8814

Jan-Michael Rost D https://orcid.org/0000-0002-8306-1743

References

- Henneberger W C 1968 Perturbation method for atoms in intense light beams *Phys. Rev. Lett.* 21 838–41
- [2] Gersten J and Mittleman M H 1974 Atomic transitions in ultrastrong laser fields *Phys. Rev.* A 10 74–80
- [3] Gavrila M 2002 Atomic stabilization in superintense laser fields J. Phys. B: At. Mol. Opt. Phys. 35 R147–93
- [4] Popov A M, Tikhonova O V and Volkova E A 2003 Strongfield atomic stabilization: numerical simulation and analytical modelling J. Phys. B: At. Mol. Phys. 36 R125–65

- [5] Pont M, Walet N R, Gavrila M and McCurdy C W 1988 Dichotomy of the hydrogen atom in superintense, highfrequency laser fields *Phys. Rev. Lett.* 61 939–42
- [6] Niculescu E C, Burileanu L M and Radu A 2008 Density of impurity states of shallow donors in a quantum well under intense laser field *Superlattices Microstruct.* 44 173–82
- [7] Lima F M S, Nunes O A C, Amato M A, Fonseca A L A and Da Silva E F 2008 Dichotomy of the exciton wave function in semiconductors under intense laser fields *J. Appl. Phys.* 103 113112
- [8] van Druten N J, Constantinescu R C, Schins J M, Nieuwenhuize H and Muller H G 1997 Adiabatic stabilization: Observation of the surviving population *Phys. Rev.* A 55 622–9
- [9] de Boer M P, Hoogenraad J H, Vrijen R B, Noordam L D and Muller H G 1993 Indications of high-intensity adiabatic stabilization in neon *Phys. Rev. Lett.* 71 3263–6
- [10] de Boer M P, Hoogenraad J H, Vrijen R B, Constantinescu R C, Noordam L D and Muller H G 1994 Adiabatic stabilization against photoionization: an experimental study *Phys. Rev.* A 50 4085–98
- [11] Eichmann U, Saenz A, Eilzer S, Nubbemeyer T and Sandner W 2013 Observing Rydberg atoms to survive intense laser fields *Phys. Rev. Lett.* **110** 203002
- [12] Matthews M et al 2018 Amplification of intense light fields by nearly free electrons Nat. Phys. 14 695–700
- [13] McNeil B W J and Thompson N R 2010 X-ray free-electron lasers Nat. Photon. 4 814–21
- Weninger C, Purvis M, Ryan D, London R A, Bozek J D, Bostedt C, Graf A, Brown G, Rocca J J and Rohringer N 2013 Stimulated electronic x-ray Raman scattering *Phys. Rev. Lett.* 111 233902
- [15] Toyota K, Tolstikhin O I, Morishita T and Watanabe S 2008 Interference substructure of above-threshold ionization peaks in the stabilization regime *Phys. Rev.* A 78 033432
- [16] Toyota K, Tolstikhin O I, Morishita T and Watanabe S 2007 Siegert-state expansion in the Kramers–Henneberger frame: Interference substructure of above-threshold ionization peaks in the stabilization regime *Phys. Rev.* A 76 043418
- [17] Tolstikhin O I 2008 Siegert-state expansion for nonstationary systems: IV. Three-dimensional case *Phys. Rev.* A 77 032712
- [18] Demekhin P V and Cederbaum L S 2012 Dynamic interference of photoelectrons produced by high-frequency laser pulses *Phys. Rev. Lett.* **108** 253001
- [19] Baghery M, Saalmann U and Rost J M 2017 Essential conditions for dynamic interference *Phys. Rev. Lett.* 118 143202
- [20] Demekhin P V and Cederbaum L S 2011 Strong interference effects in the resonant Auger decay of atoms induced by intense x-ray fields *Phys. Rev.* A 83 023422
- [21] Toyota K, Saalmann U and Rost J M 2015 The envelope Hamiltonian for electron interaction with ultrashort pulses *New J. Phys.* 17 073005
- [22] Simonsen A S, Kjellsson T, Førre M, Lindroth E and Selstø S 2016 Ionization dynamics beyond the dipole approximation induced by the pulse envelope *Phys. Rev.* A **93** 053411
- [23] Miyabe S and Bucksbaum P 2015 Transient Impulsive electronic raman redistribution *Phys. Rev. Lett.* **114** 143005
- [24] Gavrila M and Kamiński J Z 1984 Free-free transitions in intense high-frequency laser fields *Phys. Rev. Lett.* 52 613-6
- [25] Pont M, Walet N R and Gavrila M 1990 Radiative distortion of the hydrogen atom in superintense, high-frequency fields of linear polarization *Phys. Rev.* A **41** 477–94
- [26] Reed V C and Burnett K 1990 Ionization of atoms in intense laser pulses using the Kramers–Henneberger transformation *Phys. Rev.* A 42 3152–5

- [27] Su Q, Eberly J H and Javanainen J 1990 Dynamics of atomic ionization and electron localization in an intense highfrequency radiation field *Phys. Rev. Lett.* 64 862–5
- [28] Dörr M, Potvliege R M, Proulx D and Shakeshaft R 1991 Multiphoton processes in an intense laser field: V. The highfrequency regime *Phys. Rev.* A 43 3729–40
- [29] Yao G and Chu S-I 1992 Complex-scaling Fourier-grid Hamiltonian method: III. Oscillatory behavior of complex quasienergies and the stability of negative ions in very intense laser fields *Phys. Rev.* A 45 6735–43
- [30] Scrinzi A, Elander N and Piraux B 1993 Stabilization of Rydberg atoms in superintense laser fields *Phys. Rev.* A 48 2527–30
- [31] Pérez del Valle C, Lefebvre R and Atabek O 1997 Dressed states of the high-frequency Floquet theory for atoms and molecules with standard computational quantum chemistry programs J. Phys. B: At. Mol. Opt. Phys. 30 5157
- [32] Smirnova O V 2000 Validity of the Kramers–Henneberger approximation J. Exp. Theor. Phys. **90** 609–16
- [33] Morales F, Richter M, Patchkovskii S and Smirnova O 2011 Imaging the Kramers–Henneberger atom *Proc. Natl Acad. Sci. USA* 108 16906–11
- [34] Shvetsov-Shilovski N I and Räsänen E 2014 Stable and efficient momentum-space solutions of the time-dependent Schrödinger equation for one-dimensional atoms in strong laser fields J. Comput. Phys. 279 174–81
- [35] Delone N B, Manakov N L and Fainshtein A G 1984 Ionization of atoms by a low-frequency field and optical frequency field *Zh. Eksp. Teor. Fiz.* 86 906–14
- [36] Peskin U and Moiseyev N 1993 The solution of the timedependent Schrödinger equation by the (t, t') method: Theory, computational algorithm and applications J. Chem. Phys. 99 4590
- [37] Telnov D A, Wang J and Chu S-I 1995 Above-threshold multiphoton detachment of H- by two-color laser fields: Angular distributions and partial rates *Phys. Rev.* A 51 4797–808
- [38] Chu S-I and Telnov D A 2004 Beyond the Floquet theorem: generalized Floquet formalisms and quasienergy methods for atomic and molecular multiphoton processes in intense laser fields *Phys. Rep.* **390** 1–131
- [39] Halász G J, Vibók Á, Moiseyev N and Cederbaum L S 2012 Light-induced conical intersections for short and long laser pulses: Floquet and rotating wave approximations versus numerical exact results J. Phys. B: At. Mol. Opt. Phys. 45 135101
- [40] Maruyama I, Sako T and Yamanouchi K 2004 Time-dependent nuclear wavepacket dynamics of H+2 by quasi-stationary Floquet approach Time-dependent nuclear wavepacket dynamics of H+ by quasi-stationary Floquet approach *J. Phys. B: At. Mol. Opt. Phys.* **37** 3919–36
- [41] Wiedemann H 1994 Floquet eigenstates of an atom in an ultrastrong laser field *Phys. Rev.* A 50 2769–72
- [42] Shirley J H 1965 Solution of the schrödinger equation with a Hamiltonian periodic in time *Phys. Rev.* 138 B979
- [43] Chan R and Jin X 2007 An Introduction to Iterative Toeplitz Solvers (Philadelphia, PA: Society for Industrial and Applied Mathematics) (https://doi.org/10.1137/ 1.9780898718850)
- [44] Kosloff R 1988 Time-dependent quantum-mechanical methods for molecular dynamics J. Phys. Chem. 92 2087–100
- [45] Norbury J W, Maung K M and Kahana D E 1994 Numerical tests of the Landé subtraction method for the Coulomb potential in momentum space *Phys. Rev.* A 50 2075–9
- [46] Jiang T F 2008 Calculation of atomic hydrogen and its photoelectron spectra in momentum space *Comput. Phys. Commun.* 178 571–7

- [47] Pont M and Gavrila M 1990 Stabilization of atomic hydrogen in superintense, high-frequency laser fields of circular polarization *Phys. Rev. Lett.* 65 2362–5
- [48] Su Q and Eberly J H 1991 Model atom for multiphoton physics *Phys. Rev.* A 44 5997–6008
- [49] Førre M, Selstø S, Hansen J P and Madsen L B 2005 Exact nondipole Kramers–Henneberger form of the light-atom Hamiltonian: an application to atomic stabilization and photoelectron energy spectra *Phys. Rev. Lett.* 95 043601
- [50] Marinescu M and Gavrila M 1996 First iteration within the high-frequency Floquet theory of laser-atom interactions *Phys. Rev.* A 53 2513–21
- [51] Toyota K, Tolstikhin O I, Morishita T and Watanabe S 2009 Slow electrons generated by intense high-frequency laser pulses *Phys. Rev. Lett.* **103** 153003

- [52] Schafer K and Kulander K 1997 Theory of resonant multiphoton population transfer in xenon *Laser Phys.* **7** 740–50
- [53] Shevchenko S N, Ashhab S and Nori F 2010 Landau–Zener– Stückelberg interferometry Phys. Rep. 492 1–30
- [54] Popov A M, Tikhonova O V and Volkova E A 1999
 Applicability of the Kramers–Henneberger approximation in the theory of strong-field ionization J. Phys. B: At. Mol. Opt. Phys. 32 3331–45
- [55] Popov A, Tikhonova O and Volkova E 2011 Different regimes of strong-field dynamics of atoms in intense low-frequency laser pulses J. Mod. Opt. 58 1195–205
- [56] Richter M, Patchkovskii S, Morales F, Smirnova O and Ivanov M 2013 The role of the Kramers–Henneberger atom in the higher-order Kerr effect *New J. Phys.* 15 083012
- [57] Wei Q, Wang P, Kais S and Herschbach D 2017 Pursuit of the Kramers–Henneberger atom *Chem. Phys. Lett.* 683 240–6